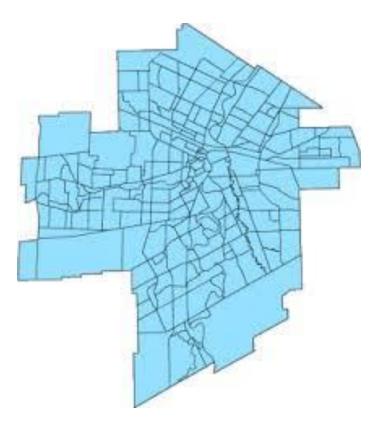


The Manitoba Collaborative Data Portal provides a knowledge base to promote evidence informed community discussion, planning and action to maximize Health Equity, Social Justice, Public Accountability and Environmental Sustainability.

Presentation to the Community Data Program April 10, 2018

by Christina Maes Nino, Social Planning Council of Winnipeg Dr. Chris Green, Winnipeg Regional Health Authority

Winnipeg Data Consortium



- Started in the 1990's
- 6 or 7 local groups including City of Winnipeg, Province of Manitoba, Institute of Urban Studies
- Measure demographic shifts over time using consistent geographic boundaries, definitions, and crosstabulations

Winnipeg Data Consortium

Current Members

Canadian Centre of Policy Alternatives Manitoba CancerCare Manitoba City of Winnipeg First Nations and Inuit Health Program Institute of Urban Studies Manitoba Centre for Health Policy Province of Manitoba:

- Health, Seniors, and Active Living
- Education and Training Healthy Child Manitoba Office
- Families

United Way Winnipeg

Winnipeg Regional Health Authority (Centre for Healthcare Innovation)

LEAD: Social Planning Council of Winnipeg

Winnipeg Data Consortium

Benefits of Collaborative Model and Non-Profit Lead

- Ability to share costs and invoice various departments, organizations, and levels of government
- Province and City coordination on geographies
- Access for smaller non-profit organizations
- Peer-led training, information sharing

Challenges

- Differences in data capacity and managing make-up of consortium meetings (administrators, data users)
- Departmental re-organizations
- Promoting and supporting data use within and outside of membership



<u>The Gap</u>

Currently there is no one place where organizations/agencies can easily and inexpensively find the *wide range of detailed neighborhood and local-level information* they require to support their programs and engage the public.

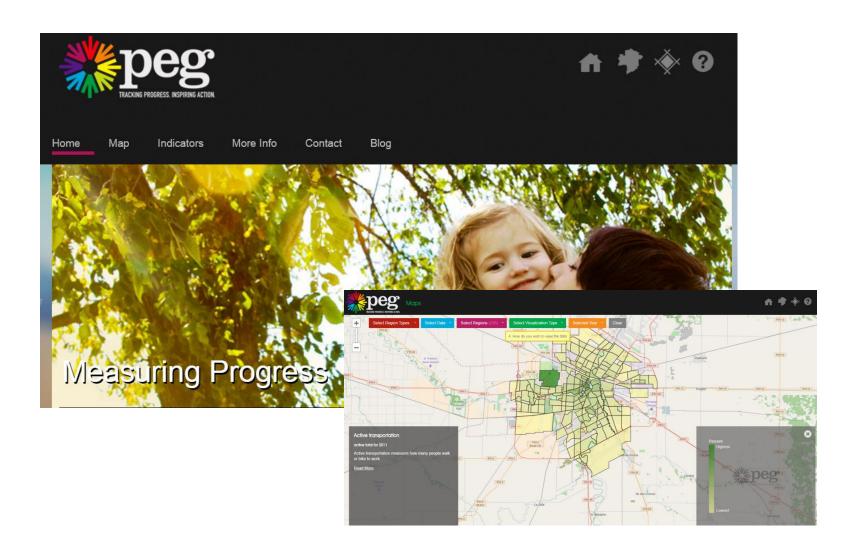


The Manitoba Collaborative Data Portal provides a knowledge base to promote evidence informed community discussion, planning and action to maximize Health Equity, Social Justice, Public Accountability and Environmental Sustainability.




The Manitoba Collaborative Data Portal (MBCDP) aspires to be a single place for Manitobans to find the data they need to support their work in communities. On the MBCDP, community and government organizations and agencies can easily find a wide range of neighborhood and local-level information. The information can be used to support programs and policies, engage the public, conduct further analyses, and better understand our province and the people in it.

Our Inspiration



From Indicators to Tools





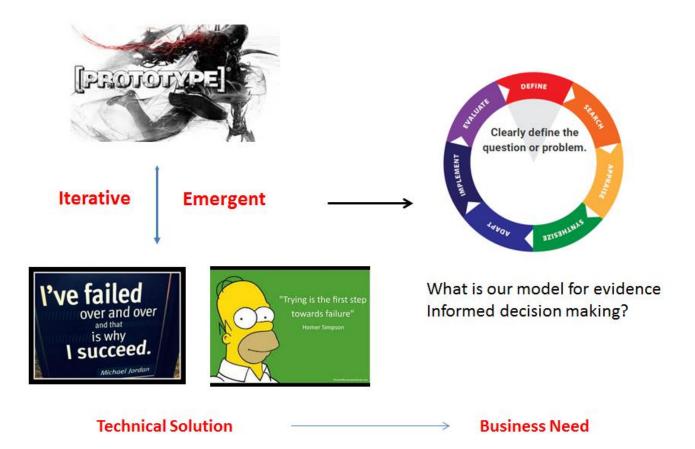


Implementation Realities

- No dedicated budget
 - In-kind contributions only source funding
- Limited window for initial roll-out
 - Health and social landscape is changing rapidly in Manitoba

Implementation Approach

Prototype Quickly .. Fail Fast



Implementation Approach

- Build to "end-game" quickly
 - Initial and "modest" prototype launched by April 2018
 - Design, build and deploy in 3 months
 - Allows us to learn quickly what is needed is needed in terms of technology, resources, project mgm't and governance
- Management/Governance Lite
 - Minimal focus on governance and terms of reference at project initiation as we don't have the time and the resources to focus on these on the front-end
 - Once initial portal is launched, solidify the project organizationally
 - Long-term governance and organizational structure
 - Long-term sustainability

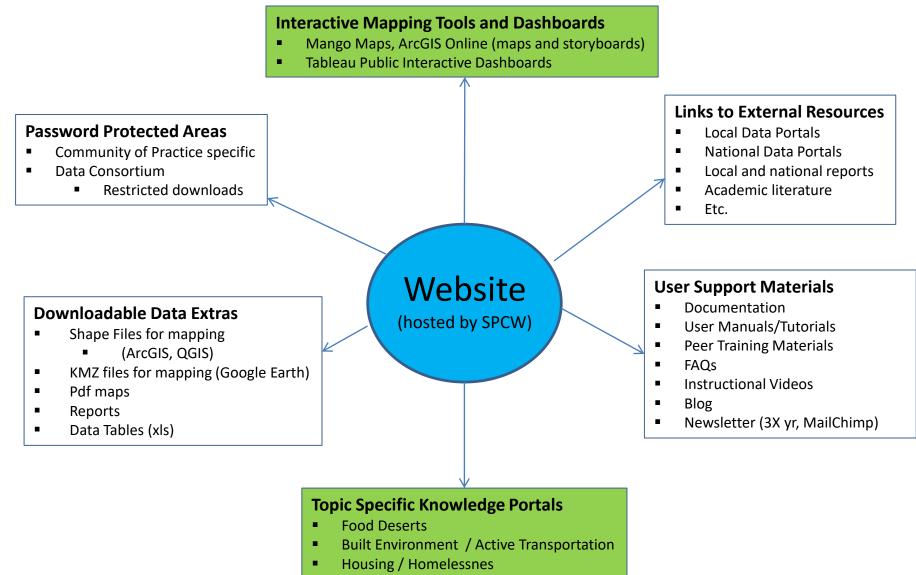
Implementation Approach

- Open Data
- Low-cost cloud based services
- Collaborative knowledge development
- Emergent design
 - "Build it and they shall come"

Implementation Approach Power of Place Small Pox, Wpg. circa 1910-20 Fig. 3: Standardized Diabetes Prevalence Rates, Winnipeg, 1998, by Health Region Diabetes Prev., Cases/1000 37.7 - 42.3 42.3 - 47.9

47.9 - 55.3 55.3 - 63.4

Data Portal Structure



etc.

Knowledge Portals



Housing and Homelessness

Links and Reports

ackground Data and Tools Point in Time Counts of Homelessness

Links and Reports

The City of Winnipeg; Winnipeg Housing Policy Through its <u>Winnipeg Housing Policy</u> supports the creation of Neighbourhood Housing capacity and to undertake housing initiatives that revitalize housing in the area.

- Centennial Neighbourhood Housing Plan, 2014 2019
- Chalmers Neighborhood Housing Plan. 2015 2020
- Daniel MacIntyre/St. Matthews Housing Plan. 2013 2017
- Dufferin Neighbourhood Housing Plan, 2013 2018
- Spence Housing Plan
- St. John's Neighbourhood Housing Plan. 2015 2020
- West Broadway Community Housing Plan 2014 2019
- William Whyte Neighbourhood Housing Plan, 2013 2018

City of Winnipeg: Assessment and Taxation Data

- City of Winnipeg Assessment and Taxation. List of all Assessment Parcels
- City of Winnipeg Assessment and Taxation. Map of all Assessment Parcels
- Additional information on Assessment and Taxation
- Additional information on the Winnipeg Open Data Portal



Knowledge Portals bring together in one place extensive information about a particular topic of interest that has been curated by a knowledgeable group of experts and stakeholders. Knowledge Portals include relevant background information on a topic, data tools such as interactive maps or dashboards, and links to relevant on-line resources

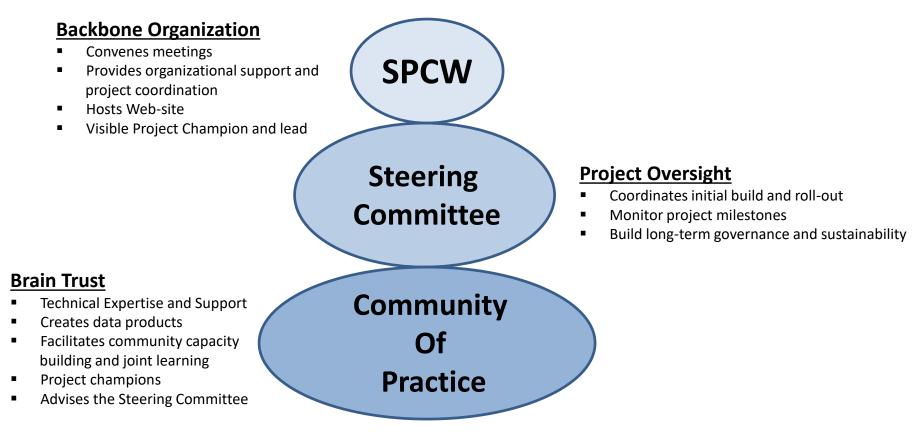
Cline tables schedults Utter det ausgeht neuer, sin der auf here auf det auf here auf det auf here auf det auf

Winnipeg Street Census 2015

	Malea		Females						
Age and	d Gender of 2015 Homeless Po			lation	Reasons for Initially Becoming Homeless				
ApeGroup2	Female	Q3 Gende Male	Unknown	Grand Total	Relationship/family-breakdown, conflict or violence	Employment or financial	Housing	Medical	
50+	50	194	9	253		problems		mental health ressons	
42-49	41	92	4	137					
36-41	28	51	2	81					
30-25	38	38	3	79					
24-29	29	56	z	87					
16-23	22	42	6	70	Gambling or substance use	Transition from state care	Entering or leaving criminal justice	Transition to	
Urknown	17	26	9	52					
Grand Total	225	499	35	759					

Data Portal Organizational / Governance Structure

A Collective Impact Approach



Collective Impact is a framework to tackle deeply entrenched and complex social problems. It is an innovative and structured approach to making collaboration work across government, business, philanthropy, non-profit organisations and citizens to achieve significant and lasting social change.

Social Planning Council of Winnipeg

- Backbone Organization
 - Provides project support and coordination
 - Convenes meetings
 - Hosts portal web-site
 - Main and most visible project champion

A defining feature of the Collective Impact approach is the role of **a backbone organization** – a separate organization dedicated to coordinating the various dimensions and collaborators involved in the initiative. Supporting backbone infrastructure is essential to ensuring the collective impact effort maintains momentum and facilitates impact.

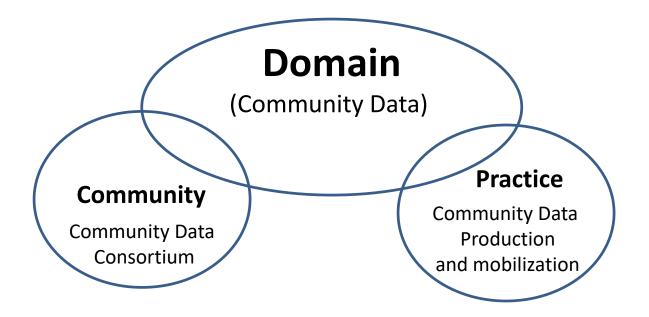
Steering Committee

• Membership:

- Social Planning Council of Winnipeg (chair)
 - Christina Maes Nino, Kate Kehler
- Population and Public Health, WRHA
 - Chris Green, Hannah Moffat
- PEG Winnipeg (United Way and IISD)
 - Kyle Wiebe
- Institute of Urban Studies, University of Winnipeg
 - Scott McCulloch
- Manitoba Center for Health Policy, University of Manitoba
 - Charles Burchill
- Tasks:
 - Project Oversight
 - Coordinates initial build and roll-out (Jan. 2018 to March 2018)
 - Monitors project milestones, with input from Community of Practice
 - Develops long-term governance and sustainability strategy
 - Project Champion

Community of Practice (COP)

Groups of people who share a concern or a passion for something they do and learn how to do it better as they interact regularly




COPs develop a shared repertoire of resources which can include stories, helpful tools, experiences, stories, ways of handling typical problems, etc.

https://www.learning-theories.com/communities-of-practice-lave-and-wenger.html

Community of Practice

- Hands on technical support
 - Core data products, data set preparation, tool-set development, data documentation standards
- Critically reviews portal versions(1st line of critique) as they are developed
- Addresses implementation issues as these arise
- Facilitates joint learning and capacity development around how to develop and mobilize community data
- Acts as Project Champions
- Advises Steering Committee



Project Timelines

- Jan March 2018:
 - Design, build, and test initial Prototype under Steering Committee oversight and feedback from Community of Practice
- April, 2018:
 - Soft-launch, locally and nationally
- May Dec. 2018:
 - Promote the portal locally
 - Hands-on training of early adopters / champions
 - High profile launch in June, 2018
 - Build out formalized evaluation /feedback strategy, and modify the portal as resources allow
 - Build out additional Knowledge Portals
 - Explore short and long-term governance and sustainable business models

Questions?



"Mr. Osborne, may I be excused? My brain is full."

